K-SERIES 1050K CRAWLER DOZER












ON THE DOUBLE.

When jobsites are rough and rocky, you need a crawler dozer that can handle the harshness. With its new suspended double-bogie undercarriage that can absorb vibrations caused by rough operating conditions, the 1050K rides smoother and is more durable than previous models. A reduction of peak vibrations in the cab by up to 75 percent helps operators carry on in comfort while moving faster, boosting production. But that's not all. Both Extended Life and Heavy-Duty undercarriage options with sealed and lubricated track (SALT) are available to match your application. When it comes to your operation, we've smoothed the way for a pretty productive ride.



SMOOTH OPERATOR

Thanks to input from our Customer Advocate Group, the 1050K Crawler Dozer now features a suspended double-bogie undercarriage designed to deliver a smoother ride over troublesome terrain than earlier models.

POWER UP.

CONTROL ON THE GO

The 1050K's dual-path hydrostatic transmission allows you to push a full load through turns without losing material, unlike torque-converter transmissions on many competitor machines. John Deere PowerTech™ engine delivers an excellent power-to-weight ratio to provide the traction needed to push more material. So you can get more done without a lot of extra effort.

Set and forget

Simply set maximum desired ground speed, and the power-management system automatically maintains peak engine rpm and efficiency without stalling or shifting.

Underneath it all

New suspended double-bogie undercarriage is designed to reduce peak vibrations in the operator station by up to 75 percent, minimizing breakdowns and wear caused by harsh impacts in rocky environments and boosting productivity.

Pitch perfect

Hydraulic power-pitch option allows the operator to adjust blade pitch on the go from the cab to optimize blade control throughout the push. Using programmable return-to-pitch settings, blade-pitch positions can be preset or activated at the touch of a button.

Let it ride

This crawler steers the same and maintains its preset speed whether working on level ground or a 2-to-1 slope. So there's no need to cross-steer or ride a brake.

Fuel saver

Standard Eco mode maximizes fuel economy without loss of performance, automatically adjusting engine rpm and transmission settings based on load to burn up to 15-percent less fuel depending on application.

Take control

Thanks to EH controls, the 1050K Dozer is grade-control ready, making adding a system as easy as plugging in the components, calibrating, and going to work, whether you prefer Leica, Trimble, or Topcon.

Smooth operator

Independent track control speeds up or slows each side — for smooth, full-power turns.



UP TO 75% FEWER PEAK VIBRATIONS

WITH NEW SUSPENDED DOUBLE-BOGIE UNDERCARRIAGE





SINGLE- OR MULTI-SHANK RIPPER OPTION



LET 'ER RIP.

OPT FOR JOBSITE VERSATILITY

Rugged John Deere rear rippers are configured either as a larger single shank or in a row of three evenly spaced shanks. Choose the style to match the application, whether your work is in roadbuilding, quarry or mining, land clearing, site development, or general earthmoving.

Tough taskmaster

Heavy-ripping single-shank ripper delivers concentrated force to break up rock, hard-packed or frozen soil, and concrete. With an overall beam width of only 4 feet 8 inches and maximum penetration of 3 feet 7 inches, you can get in and dig deep.

Multiple choice

Our multi-shank ripper with hydraulic-pitch adjustment is ideal for breaking top surfaces and in various ground conditions. Ripping width of 7 feet 2 inches allows you to cut a wider swath and cover more ground in fewer passes.

Angle of attack

Inspired by pipeliners, the redesigned mechanical-angle blade is built by John Deere to withstand the most demanding applications on pipeline rights-of-way.

Ready, set, go

Variable-pitch parallelogram single- or multi-shank ripper can be adjusted on the qo, for increased productivity.

Rugged construction

Deere ripper shanks are fitted with durably constructed tungsten steel-alloy tips, or "boots," that can be easily replaced if needed.

Hydraulic pin puller

Opt for a single-shank ripper equipped with a hydraulic pin puller to effortlessly adjust the depth of the ripper shank from the cab.









Stow it away

Beyond cup holders and cooler storage, there are plenty of places to store stuff. If you're running a grade-control system, the lockable in-dash compartment is ideal for end-of-day storage — or permanent placement — of the monitor. Overhead radio and storage console includes a 12-volt electrical outlet for powering mobile devices.

Command performance

Low-effort controls command blade curvature and the full-featured hydrostatic drivetrain, delivering predictable response at all times and virtually eliminating jerky or abrupt movements.

Easy does it

Ergonomically correct joystick provides intuitive, low-effort control of steering, direction, and ground speed. Detented so it doesn't require an operator's constant touch or attention, it employs a thumb-actuated travel-speed-control switch.

TMC

Total Machine Control (TMC) monitor lets an operator select decelerator mode and response, forward/reverse ground-speed ranges, steering modulation, F-N-R shift rate, and forward/reverse speed ratios, for superb control.

Slow and steady

Use the decelerator to slow both ground speed and engine rpm, or ground speed only, to help maintain traction without affecting engine power and hydraulic response. Fully depressing the pedal applies the brakes.

Take a load off

Deluxe suspension high-back seat is angled 15 degrees to provide a clear view of the rear ripper. Seat adjusts seven ways for daylong comfort. Arm- and footrests are also fully adjustable to fit almost any size operator.

All-weather friends

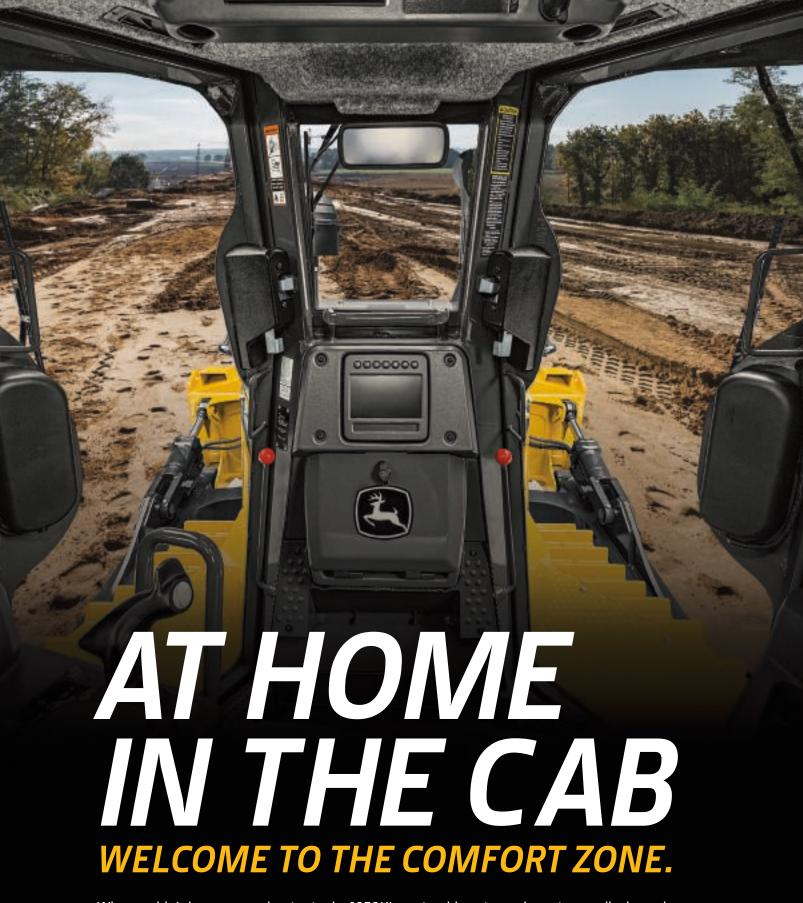
Fully enclosed cab is equipped with an air conditioner/heater. Numerous directional vents keep the glass clear and interior comfortable.

Forget your keys

Sealed-switch module (SSM) gives fingertip control of keyless start. Touchpad security system requires a numeric pass code (when enabled) to help prevent unauthorized machine operation.

At your fingertips

Enhanced multifunction LCD color monitor provides push-button access to a wealth of machine info. It also enables customization of machine settings.



Who wouldn't be more productive in the 1050K's noticeably quiet and spacious walk-through cab? This dozer is loaded with all the fatigue-beating amenities an operator needs to get "in the zone" and get more done, including a new suspended double-bogie undercarriage that reduces vibrations in the cab by up to 75 percent, smoothing the ride over rough terrain.

SERVICE ADDS TO THE STRENGTH

MAINTAINING THIS BIG IRON ISN'T A BIG DEAL.

Within reach

Large hinged doors provide access to dipsticks, fill tubes, maintenance-free batteries, and vertical filters. Convenient service points make quick work of the daily routine. Operator station tilts a full 70 degrees in only minutes, for wide-open drivetraincomponent access.

Keep your cool

Easily cleaned cooler design features standard reversing fan that automatically back-blows the cooler cores at preset intervals. Simply press a button to actuate the reversing cycle when needed.

Auto-idle and auto shutdown

The power of one

Both Extended Life and Heavy-Duty undercarriages with sealed and lubricated track (SALT) have a no-nonsense oval-track design with only one wearcausing forward-travel flex point, for longer life. One-piece welded mainframe resists torsional stress, absorbs shock loads, and delivers maximum strength while allowing handy service access to major components.

Lube express

Remote lube banks provide easy access for lubrication of crossbar and C-frame pivots. Separate hydraulic and hydrostatic reservoirs eliminate the possibility of cross-contamination.

Take on trash

Flush-fit bottom guards and tight-fitting side shields help keep trash out. Hood and side-shield perforations function as "first filters," further blocking most debris. Smooth idler-to-sprocket covers shed material, with wide space between the track frames and mainframe further easing cleanout.

When it's cold as ice

Opt for Hydrau™ XR oil and durable exterior arctic hoses for work in extreme cold-weather environments.



Get valuable insight with

PRECISION CONSTRUCTION

This suite of construction technology delivers **Productivity Solutions** to help you get more done, more efficiently. In-base JDLink™ connectivity provides machine location, utilization data, and alerts to help you maximize productivity and efficiency. Other productivity solutions include grade-management options for multiple machine forms and payload weighing for wheel loaders and articulated dump trucks.

To maximize uptime and lower costs, JDLink also enables **John Deere Connected Support.™** John Deere's centralized Machine Health Monitoring Center analyzes data from thousands of connected machines, identifies trends, and develops recommended actions, called Expert Alerts, to help prevent downtime. Dealers use Expert Alerts to proactively address conditions that may otherwise likely lead to downtime. Your dealer can also monitor machine health and leverage remote diagnostics and programming capability to further diagnose problems and even update machine software without a time-consuming trip to the jobsite.





SPECIFICATIONS

Engine	1050K OUTSIDE DOZER (OSD)		
Blade Type	Semi-U / U	Semi-U / U	Semi-U / U
Manufacturer and Model	John Deere PowerTech™ PSS 6135	John Deere PowerTech™ Plus 6135	John Deere PowerTech Plus 6135
Non-Road Emission Standard	EPA Final Tier 4/EU Stage IV	EU Stage IIIA	EU Stage II
Displacement	13.5L (824 cu. in.)	13.5L (824 cu. in.)	13.5L (824 cu. in.)
SAE Net Rated Power	261 kW (350 hp) at 1,800 rpm	261 kW (350 hp) at 1,800 rpm	261 kW (350 hp) at 1,800 rpm
Net Peak Torque	1576 Nm (1,162 lbft.) at 1,300 rpm	1576 Nm (1,162 lbft.) at 1,300 rpm	1576 Nm (1,162 lbft.) at 1,300 rpm
Aspiration	Turbocharged and air-to-air aftercooled	Turbocharged and air-to-air aftercooled	
Air Cleaner	Dual-element dry canister with external	Dual element dry canister with external	Dual-element dry canister with externa
Caslina	rotary ejector precleaner	rotary ejector precleaner	rotary ejector precleaner
Cooling	\/:	*:	
Type Engine Coolant Rating	Variable-speed suction fan with automa	atic reversing	
Engine Coolant Rating Engine Radiator	–37 deg. C (–34 deg. F) 8 fins per in.		
Powertrain	o iiiis per iii.		
Transmission	Automatic dual path bydrostatic (HST)	drive; load-sensing feature automatical	ly adjusts speed and newer to match
Italisillissioii		ally controlled track is powered by a variab	
		uttons on single-lever steering and direct	
		0% of forward ground speed; decelerator	
System Relief Pressure	45 850 kPa (6,650 psi)	on or forward ground speed, decelerator	pedar controls ground speed to stop
Travel Speeds — Forward and Reverse /	11 km/h (6.8 mph)		
Maximum (optional)	·		
Steering		ontrol, and counter-rotation; full power t ity and optimum control; HST steering eli	
Final Drives, Total Ratio	51.337		minutes steering crateries and brakes
Drawbar Pull		160	7
Maximum	650 kN (146,000 lb.)		
At 1.9 km/h (1.2 mph)	334 kN (75,000 lb.)	140	6
At 3.2 km/h (2.0 mph)	209 kN (47,000 lb.)	1050K Drav	vbar Pull vs. Ground Speed
Brakes		120	
Service	HST (dynamic) braking stops machine		. 50
	whenever the direction/steering	100	
	control lever is moved to neutral or	DRAWBAR PULL	- Drawbar Pull Load 440
	the decelerator is depressed to the	BAR BO	
	end of travel	LAWE	
Parking	Exclusive safety feature engages		30
	wet, multiple-disc brakes whenever	60	
	the engine stops, the decelerator is		201
	depressed to the end of travel, or the	40	
	park lock lever is placed in the start		
	or neutral positions and motion is	20	10
	detected; machine cannot be driven	lb. x 1000	
	with brake applied, reducing wear-out		kN
	or need for adjustment; spring-applied,	km/h 0 2 4 6 mph 0 1 2 3	8 10 12 4 5 6 7 8
Hydraulics	hydraulic release	GROUND	
Type	Load-sensing electrohydraulic (FH) syst	em with variable-displacement piston pu	ımp
Pump Displacement	145 cc	and the second of the second o	····F
System Relief Pressure	24 993 kPa (3,625 psi)		
Differential Pressure	1896 kPa (275 psi)		
Maximum Flow at Unloaded High Idle	290 L/m (77 gpm)		
Control	2-function EH T-bar joystick		
Electrical	siretion z.r bur joystiek		
Voltage	24 volts		
Capacity	2.1010		
Battery	950 CCA		
Reserve	190 min.		
NUSCI VU	150 111111.		



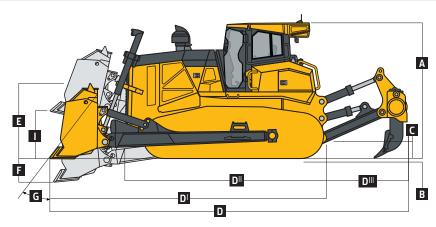
SPECIFICATIONS

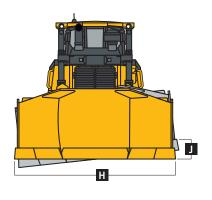


Electrical (continued)	1050K OSD		
Alternator Rating	130 amp		
Lights	Cylinder mounted (2), rear-mounted cab (2), roof-mounted forward facing (2), engine compartment (1), and rear		
	reflectors (2)		
Undercarriage			
Tracks	Track frame includes suspended double	e-bogie undercarriage design with seale	d track-adjuster cavity, front and rear
	track guides, and sprocket guard; John	Deere Dura-Trax™ features deep-heat-t	reated, sealed, and lubricated track links
	and through-hardened, sealed, and lubi	ricated rollers for maximum wear resista	nce; sprockets are segmented; track shoes
	are extreme duty; pipelayer, waste-han	dler, and stockpile models have a fixed-	roller undercarriage
Track Gauge	2184.4 mm (86 in.)		
Grouser Width	610 mm (24 in.)		
Chain	Sealed and lubricated		
Shoes, Each Side	46		
Track Rollers, Each Side	8		
Track Length on Ground	3419 mm (134.6 in.)		
Ground Contact Area	41 684 cm² (6,462 sq. in.)		
Ground Pressure	101 kPa (14.6 psi)		
Track Pitch	215.9 mm (8.5 in.)		
Operator Station			
ROPS (ISO 3471 - 2008) and FOPS (ISO 344	9 – 2005)		
Serviceability			
Refill Capacities		Refill Capacities (continued)	
Fuel Tank With Lockable Cap	681 L (180 gal.)	Reservoir With Filter (oil volume of	
Diesel Exhaust Fluid (DEF) Tank	22.9 L (6.1 gal.)	tank only)	
(FT4 only)		Transmission	149 L (39.44 gal.)
Cooling System With Recovery Tank	73.5 L (19.4 gal.)	Hydraulic	87 L (23 gal.)
Engine Oil With Filter	43.5 L (11.5 gal.)		_
Operating Weights	•		
Blade Type	Semi-U	U	
Base Weight (includes standard equipment,	43 270 kg (95,400 lb.)	43 590 kg (96,100 lb.)	
blade, rollover protective structure [ROPS],	<u> </u>	_	
single-shank ripper, 610-mm [24 in.]			
track shoes, full fuel tank, and 79-kg			
[175 lb.] operator)			
Optional Components			
Front and Door Screens	61 kg (135 lb.)	61 kg (135 lb.)	
Rear Screen	36 kg (80 lb.)	36 kg (80 lb.)	
Side Screens	41 kg (90 lb.)	41 kg (90 lb.)	
Condenser Guard	19 kg (42 lb.)	19 kg (42 lb.)	
Limb Risers	755 kg (1,664 lb.)	755 kg (1,664 lb.)	
Rear Counterweight	2232 kg (4,921 lb.)	2232 kg (4,921 lb.)	
Retrieval Hitch (standard drawbar on	65 kg (143 lb.)	65 kg (143 lb.)	
counterweight)			
Winch (includes 3-roller fairlead)	1905 kg (4,200 lb.)	1905 kg (4,200 lb.)	
Mounting Plate	1115 kg (2,458 lb.)	1115 kg (2,458 lb.)	
Blade Rock Rack and Wear Plate	746 kg (1,645 lb.)	732 kg (1,614 lb.)	
Blade Push Plate	325 kg (718 lb.)		
Heating, Ventilating, and Air-Conditioning	3	20 kg (44 lb.)	
(HVAC)-Powered Precleaner	··g (· · · ·~·/	··g (· · · ·····/	
Track Shoes			
610 mm (24 in.) Extreme Duty	In base	In base	
610 mm (24 in.) Trapezoidal	_	_	
660 mm (24 iii.) Extreme Duty or	249 kg (548 lb.)	249 kg (548 lb.)	
Trapezoidal	2 13 kg (540 lb.)	2 15 Ng (540 18.)	
710 mm (28 in.) Extreme Duty or	497 kg (1,096 lb.)	497 kg (1,096 lb.)	
Trapezoidal	157 kg (1,050 lb.)	15, kg (1,050 lb.)	
Tupezolaai			

1050K

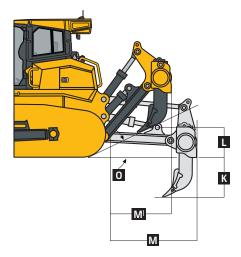
M	achine Dimensions	1050K OSD		
Blade Type		Semi-U	U	Mechanical Angle
Α	Overall Height to Roof	3490 mm (11 ft. 5 in.)	3490 mm (11 ft. 5 in.)	3490 mm (11 ft. 5 in.)
В	Tread Depth With Single-Bar Grouser,	85 mm (3.3 in.)	85 mm (3.3 in.)	85 mm (3.3 in.)
	Extreme Duty or Trapezoidal			
С	Ground Clearance in Dirt (includes grouser height)	537 mm (21 in.)	537 mm (21 in.)	537 mm (21 in.)
D	Overall Length With Blade and Ripper	8780 mm (346 in. / 28 ft. 10 in.)	9093 mm (358 in. / 29 ft. 10 in.)	8798 mm (346 in. / 28 ft. 10 in.)
$\mathbf{D}^{ }$	Overall Length With Blade	6678 mm (263 in. / 21 ft. 11 in.)	6991 mm (275 in. / 22 ft. 11 in.)	6697 mm (264 in. / 22 ft. 0 in.)
$\mathbf{D}^{ }$	Overall Length Without Ripper and Blade	5137 mm (202 in. / 16 ft. 10 in.)	5137 mm (202 in. / 16 ft. 10 in.)	_
DIII	Overall Length With Ripper (no blade)	7239 mm (285 in. / 23 ft. 9 in.)	7239 mm (285 in. / 23 ft. 9 in.)	_
	Overall Length With Winch and Fairlead	7738 mm (305 in. / 25 ft. 5 in.)	8184 mm (322 in. / 26 ft. 10 in.)	7757 mm (305 in. / 25 ft. 5 in.)
	Rollers			
	Overall Length With Drawbar	_	_	6989 mm (275 in. / 22 ft. 11 in.)
Ε	Blade Lift Height	1099 mm (43 in. / 3 ft. 7 in.)	1099 mm (43 in. / 3 ft. 7 in.)	1294 mm (51 in. / 4 ft. 3 in.)
F	Blade Digging Depth	707 mm (28 in.)	707 mm (28 in.)	780 mm (31 in.)
G	Blade Cutting-Edge Angle			
	Standard	53.5 to 59.5 deg.	53.5 to 59.5 deg.	58.5 deg.
	Power Pitch	52.6 to 60.4 deg.	52.6 to 60.4 deg.	_
Н	Blade Width	4149 mm (163 in. / 13 ft. 7 in.)	3987 mm (157 in. / 13 ft. 1 in.)	5139 mm (202 in. / 16 ft. 10 in.)
1	Blade Height	1872 mm (74 in. / 6 ft. 2 in.)	1903 mm (75 in. / 6 ft. 3 in.)	1390 mm (55 in. / 4 ft. 7 in.)
	Blade Angle	_	_	25 deg.
	SAE Capacity	10.7 m³ (14.0 cu. yd.)	11.3 m³ (14.7 cu. yd.)	6.9 m³ (9.0 cu. yd.)
	Blade Weight	3019 kg (6,656 lb.)	3672 kg (8,095 lb.)	3874 kg (8,541 lb.)
	Assembly Weight (without blade)			
	Push Beam	2984 kg (6,578 lb.)	2984 kg (6,578 lb.)	_
	C-Frame	_	_	2846 kg (6,274 lb.)
	Overall Width With Blade Angled	_	_	4666 mm (184 in. / 15 ft. 4 in.)
J	Blade Tilt	832 mm (33 in.)	798 mm (31 in.)	747 mm (29 in.)
	Cut Reach	-	-	632 mm (25 in.)
	Width Over Track	2794 mm (110 in. / 9 ft. 2 in.)*	2794 mm (110 in. / 9 ft. 2 in.)	2794 mm (110 in. / 9 ft. 2 in.)
	Cast Reach	=	_	1241 mm (49 in. / 4 ft. 1 in.)
	Width Over Trunnions	3408 mm (134 in. / 11 ft. 2 in.)	3408 mm (134 in. / 11 ft. 2 in.)	3408 mm (134 in. / 11 ft. 2 in.)
	lo trunnions.			

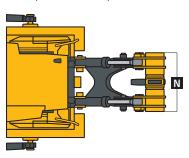




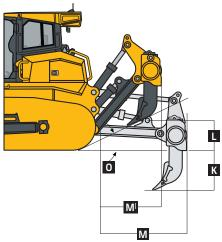
1050K DOZER WITH OUTSIDE DOZER (OSD) BLADE

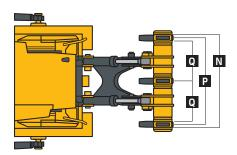
R	ear Ripper	1050K OSD	
Blade Type		Semi-U / U	
R	ipper Type	Single Shank	Multi Shank
V	Veight	3793 kg (8,362 lb.)	4586 kg (10,110 lb.)
K	Maximum Penetration	1102 mm (43 in. / 3 ft. 7 in.)	780 mm (31 in.)
L	Maximum Clearance Under Tip	727 mm (29 in.)	689 mm (27 in.)
M	Added Length, Lowered (transport) Position	2260 mm (89 in. / 7 ft. 5 in.)	2116 mm (84 in. / 7 ft. 0 in.)
M	Added Length, Raised Position	1880 mm (74 in. / 6 ft. 2 in.)	1745 mm (69 in. / 5 ft. 9 in.)
N	Overall Beam Width	1418 mm (56 in. / 4 ft. 8 in.)	2527 mm (100 in. / 8 ft. 4 in.)
0	Slope Angle (full raise)	26 deg.	25 deg.
Р	Ripping Width	_	2184 mm (86 in. / 7 ft. 2 in.)
Q	Distance Between Shanks	_	1092 mm (43 in. / 3 ft. 7 in.)





1050K DOZER WITH SINGLE-SHANK REAR RIPPER





1050K DOZER WITH MULTI-SHANK REAR RIPPER

Additional equipment

Key: ● Standard ▲ Optional or special

See your John Deere dealer for further information.

1050K	Engine
	John Deere PowerTech™ PSS 6135 13.5L engine
	Meets EPA Final Tier 4/EU Stage IV emissions
_	Meets EU Stage IIIA emissions
	Meets EU Stage II emissions
•	Wet-sleeve cylinder liners
•	Eco mode
•	Exhaust stack, black
A	Exhaust stack, chrome
•	Electronic control with automatic engine protection
	Turbocharged and air-to-air aftercooled
	Exhaust filter, under hood, with vertical stack
•	Dual-element dry canister with external rotary ejector precleaner
•	Programmable auto engine shutdown
•	Automatic turbo cool-down timer
•	Remote-mounted fuel filters with automatic electronic priming
A	Severe-duty fuel lines and fittings
A	Engine coolant heater, 120 volt
	Automatic ether start aid
	130-amp alternator
	Cooling
•	Engine coolant rated –37 deg. C (–34 deg. F)
•	Hydraulically driven cooling fan, variable-speed suction type
	Automatic, programmable reversing fan
•	Engine radiator, 8 fins per inch
A	Engine radiator, waste handler, 6.3 fins per inch
•	Perforated engine side shields
	Powertrain
•	Dual-path hydrostatic (HST) transmission
•	Selectable reverse-speed ratios (100%, 115%, and 130% presets)
•	Operator-selectable decelerator function (hydrostats and engine or hydrostats only)
	Single-lever steering with counter-rotate

- Single-lever steering with counter-rotate function
- Full power turns with infinitely variable track speed
- HST (dynamic) service brakes
- Wet, multi-disc parking brake
- Vented dedicated transmission reservoir and filtration system separate from hydraulic system

Hydraulics

- Load-sense electrohydraulic (EH) system with variable-displacement piston pump
- 2-spool EH control valve for outside dozer (OSD)
- 3-spool EH control valve for OSD with single auxiliary
- 4-spool EH control valve for OSD with dual auxiliary

1050K Hydraulics (continued)

- Grade-control-ready EH hydraulics
- Hydrau™ All-Season Hydraulic Oil, –25 deg. C to 50 deg. C (–13 deg. F to 122 deg. F)
- Mydrau™ XR Hydraulic Oil, -40 deg. C to 40 deg. C (-40 deg. F to 104 deg. F); includes artic-hose package for external plumbing
- Vented dedicated hydraulic reservoir and filtration system separate from transmission system
- Power pitch for OSD
- ▲ Hydraulic-winch-ready kit

Undercarriage

- Suspended double-bogie undercarriage design
- Heavy-duty fixed-roller undercarriage design (pipelayer, waste-handler, and stockpile configurations)
- Sealed track adjuster cavity
- Extreme-duty shoes, 610 mm (24 in.)
- ▲ Extreme-duty shoes, 660 mm (26 in.)
- ▲ Extreme-duty shoes, 710 mm (28 in.)
- Extreme-duty shoes, trapezoidal, 610 mm
- Extreme-duty shoes, trapezoidal, 660 mm (26 in.)
- Extreme-duty shoes, trapezoidal, 710 mm (28 in)
- ▲ Sprocket segments with recesses
- Trash guard, final drive
- Heavy-Duty sealed and lubricated track (SALT) undercarriage
- ▲ Extended Life SALT undercarriage with SC-2™ bushings

Operator's Station

- Enclosed cab with air conditioner/heater
- High-visibility, bright-orange, retractable seat belt, 76 mm (3 in.) (conforms to SAE J386)
- Standard seat, fabric with heavy-duty air suspension
- ▲ Deluxe seat, heated with heavy-duty air suspension and leather bolstered
- AM/FM/Weather-Band (WB) radio with USB and auxillary port
- ▲ Premium radio with Bluetooth, AM/FM/WB radio with USB and auxiliary port (CAB)
- ▲ HVAC-powered precleaner
- Tilt operator station service access
- 178-mm (7 in.) color, multi-language Primary Display Unit (PDU)
- Built-in diagnostics: Diagnostic-code details / Sensor values / Calibrations / Individual circuit tester
- Backup alarm
- Batteries (4), 24 volts

1050K Operator's Station (continued)

- 12-volt accessory plug
- Keyless start with multiple security codes
- Lockable dash-mounted storage compartment

Overall Vehicle

- Environmental drain package
- Fluid-sample valves
- JDLink™ wireless machine communication system (available in specific countries; see your local dealer for details)
- Quick service ports (HST, hydraulic, and engine oil, and coolant)
- ▲ Fast-fuel system
- Halogen lights (6 total): cylinder mounted
 (2); rear cab mounted (2); and roof mounted, front facing (2)
- Reflectors, rear facing (2)
- ▲ LED lights: cylinder-mounted front (2) and cab-mounted front (2) and rear (2)
- Deluxe LED work lights: cylinder-mounted front (4) and cab-mounted front (2) and rear (4)
- Engine-compartment light
- ▲ Beacon light
- ▲ Topcon-ready interface package
- ▲ Trimble-ready interface package
- ▲ Leica-ready interface package
- Lockable master electrical disconnect switch
- ▲ Waste-handler package
- ▲ Cab screens, full, side, and rear
- ▲ Forestry limb risers (sweeps)
- Stockpile package

Attachments

- ▲ Less blade
- ▲ U Blade, 3976 mm (157 in.)
- ▲ Semi-U Blade, 4142 mm (163 in.)
- ▲ Mechanical-Angle Blade, 5139 mm (202 in.)
- ▲ Coal blade, 5493 mm (216 in.)
- Waste-handler trash rack for Semi-U and U blades
- Rock rack and wear skin
- Push plate
- ▲ Standard end bits and cutting edges
- ▲ Heavy-duty end bits and cutting edges
- Cast end bits and cutting edges
- ▲ Ripper, multi-shank
- ▲ Ripper, single shank
- ▲ Ripper, single shank with hydraulic pin puller
- ▲ Rear counterweight, 2232 kg (4,921 lb.)
- ▲ Retrieval hitch
- Winch-ready kit with mounting plate and rear screen
- ▲ Rear storage compartment with strikers

